Tork Mini Liquid Soap Dispenser

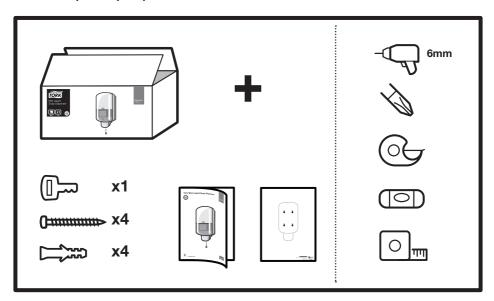


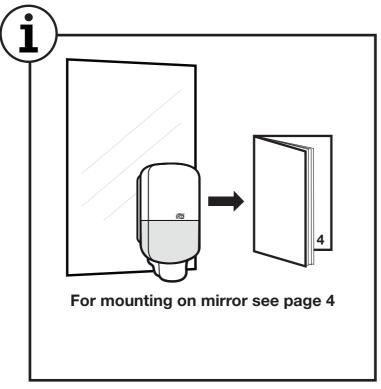


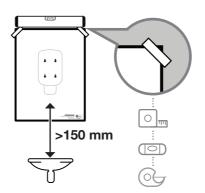


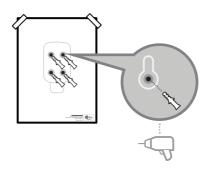


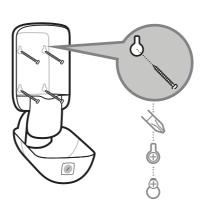


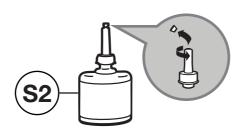












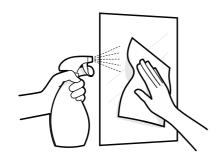






Mounting on mirror

1

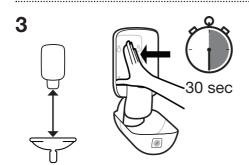


Ensure the mounting surface is flat, clean and dry.

2



Peel the protective liners from the tape exposing the adhesive.



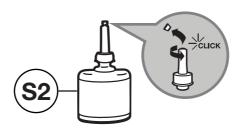
Mount the dispenser to the flat surface, press firmly and hold in place for at least 30 seconds.

>150 mm

4

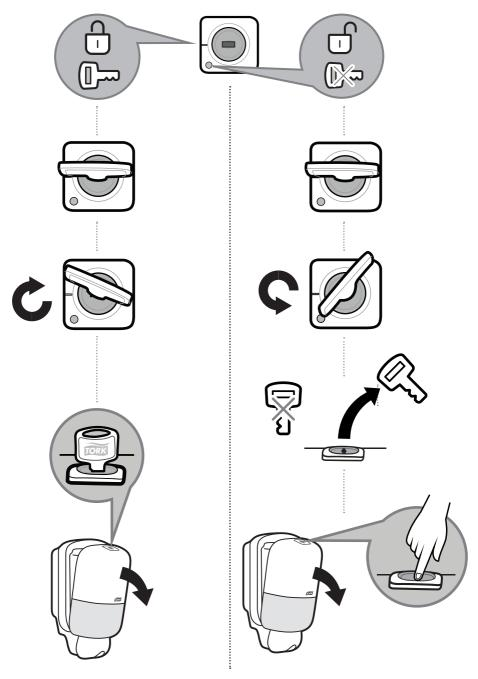


Do not place the refill or batteries in the dispenser for at least 30 minutes.









Disposal

- Damaged or malfunctioning product should be disposed of immediately to avoid potential of injury
- Products should be disposed of in accordance with applicable regulations

Cleaning instructions

Clean dispenser with mild detergent and soft cloth

European Community Design Registration RCD 000929971

